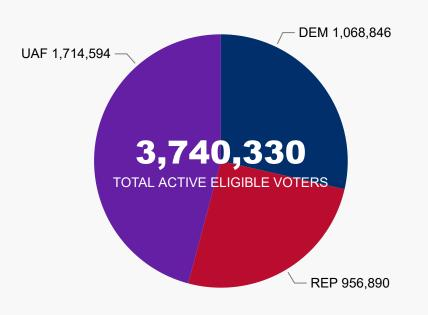


961,763 MAIL BALLOTS TOTAL 10,425

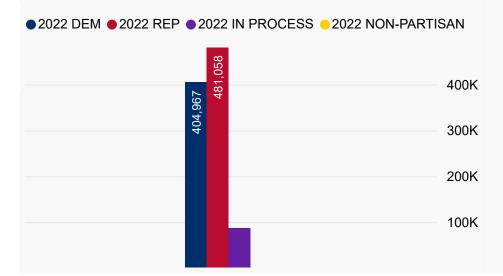
IN PERSON TOTAL

2022 State Primary Eligible Active Voters



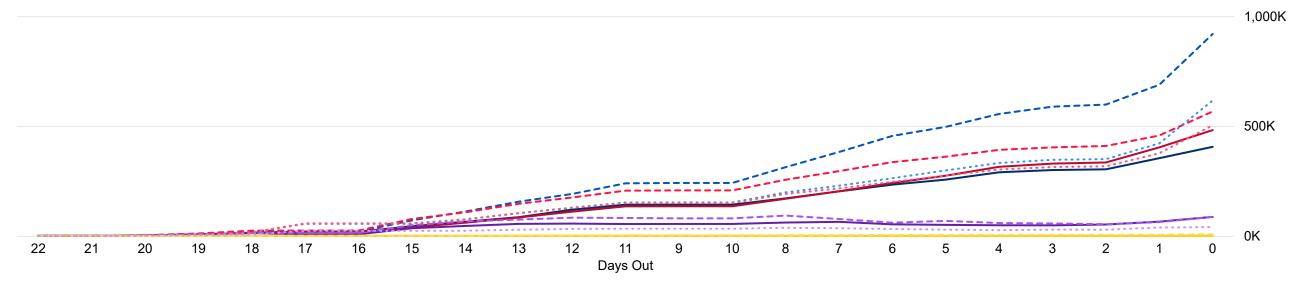
972,188 TOTAL BALLOTS RETURNED

2022 State Primary Election Day Ballot Return Reporting June 28, 2022 (as of 3:30 PM, June 28, 2022)



State Primary Comparison Trend Line 2022, 2020 & 2018

2022 REP 2022 IN PROCESS 2022 NON-PARTISAN - - 2020 DEM - - 2020 REP - - 2020 IN PROCESS - - --2020 LBR ------ 2018 DEM ------ 2018 REP ------ 2018 IN PROCESS - 2022 DEM -

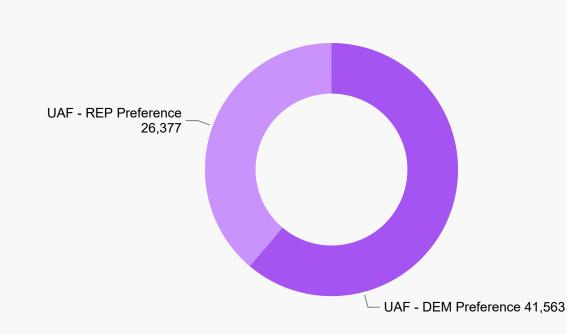




331,197 UNAFFILIATED BALLOTS RETURNED

2022 State Primary Election Day **Ballot Return Reporting** June 28, 2022 (as of 3:30 PM, June 28, 2022)

Unaffiliated Preferences

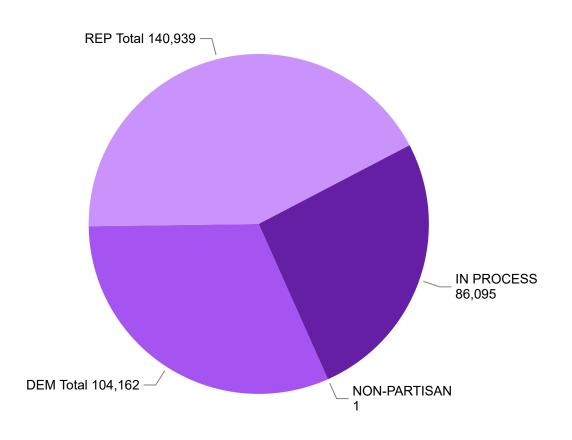


Unaffiliated Voters

1,714,594

UAF

Ballot Type Returned by Unaffiliated



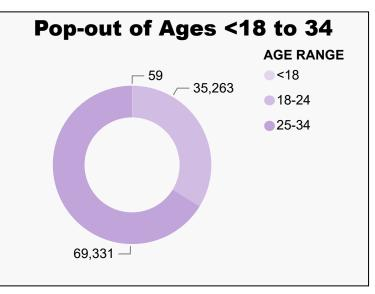


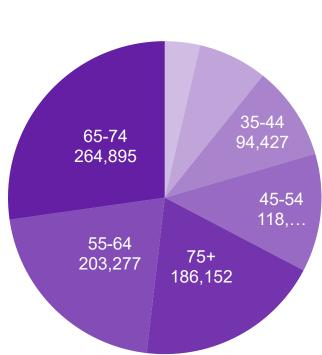
Total Ballots Tabulated by Age Range

AGE RANGE <18 18-24 25-34 35-44 45-54 75+ 55-64 65-74

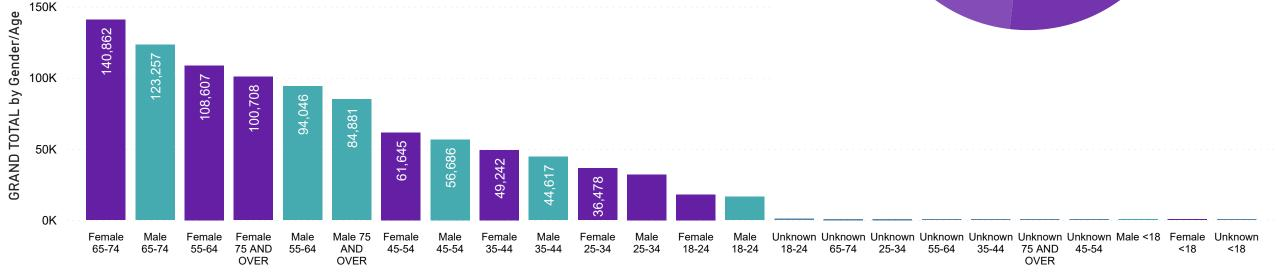


2022 State Primary Election Day Ballot Return Reporting June 28, 2022 (as of 3:30 PM, June 28, 2022)





Total Ballots Tabulated by Gender/Age Range





972,188 TOTAL BALLOTS RETURNED

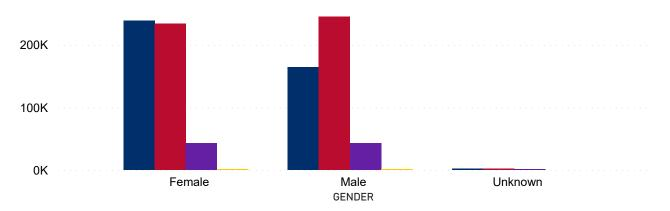
2022 State Primary Election Day Ballot Return Reporting June 28, 2022 (as of 3:30 PM, June 28, 2022)

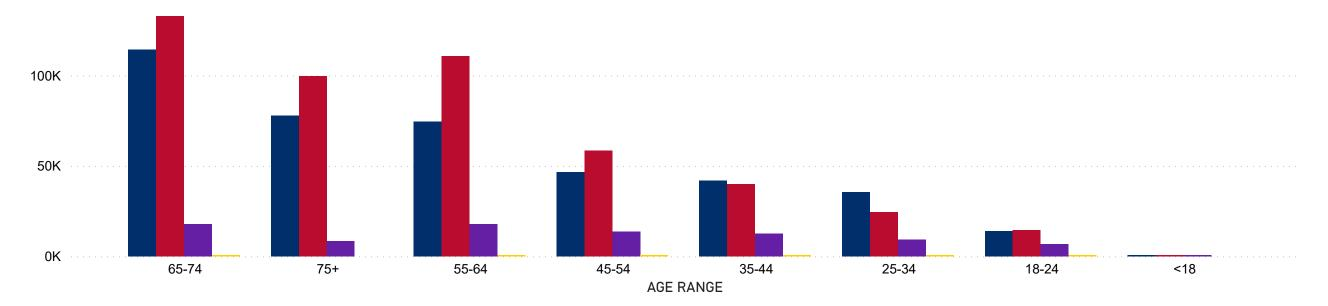
Ballot Type Tabulated by Age Range

● DEM Total ● REP Total ● IN PROCESS ● NON-PARTISAN Total



● DEM Total ● REP Total ● IN PROCESS ● NON-PARTISAN Total





State Primary Comparison Trend Line 2022, 2020 & 2018

2022 DEM 2022 REP 2022 IN PROCESS 2022 NON-PARTISAN - - 2020 DEM - - 2020 REP - - 2020 IN PROCESS - - 2020 LBR 2022 NON-PARTISAN - - 2018 IN PROCESS

